

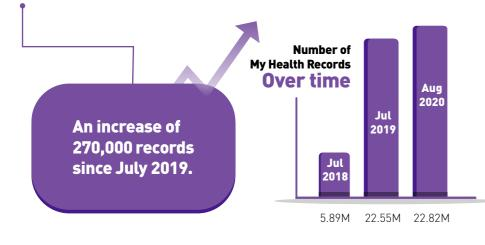
# Statistics and Insights AUGUST 2020

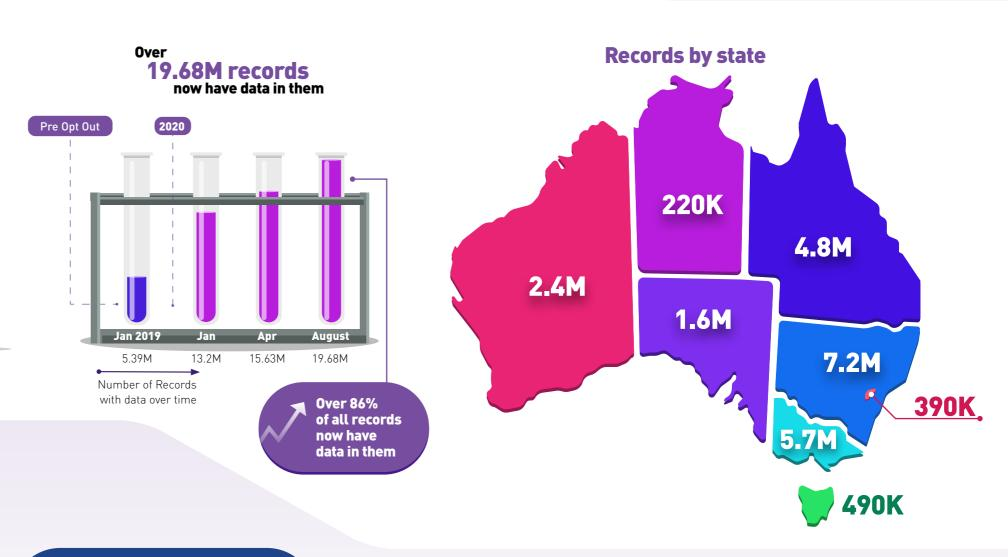
The Australian Digital Health Agency publishes a range of statistics about how My Health Record is being used by healthcare provider organisations and patients. The statistics include information about registrations, document uploads and prescription/dispense documents.

## The Big Picture

## 22.82 Total My Health Records

When you have a My Health Record your health information can be viewed securely online from anywhere, at any time - even if you move or travel interstate. You and your healthcare providers can also access your health information from any computer or device that's connected to the internet.





### What's inside?

## 2.24 B Documents uploaded to My Health Record

From medical histories to the latest blood tests, from pathology reports to advanced care plans, more vital health information is now securely stored and available when needed.

0

There are more than 244M documents in the system that have been uploaded by consumers or healthcare providers.

Nearly Clinical **Documents** Documents uploaded by a

healthcare provider like hospitals, pathologists and radiologists.

> An increase of nearly Ð 6 million documents in August.



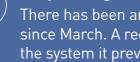
providers like pharmacies and GPs.

An increase of more than 8 million documents in August.

#### Almost **D** Medicare Documents

Documents uploaded by government agencies like Services Australia and Veterans' Affairs.

#### **Key Insight**



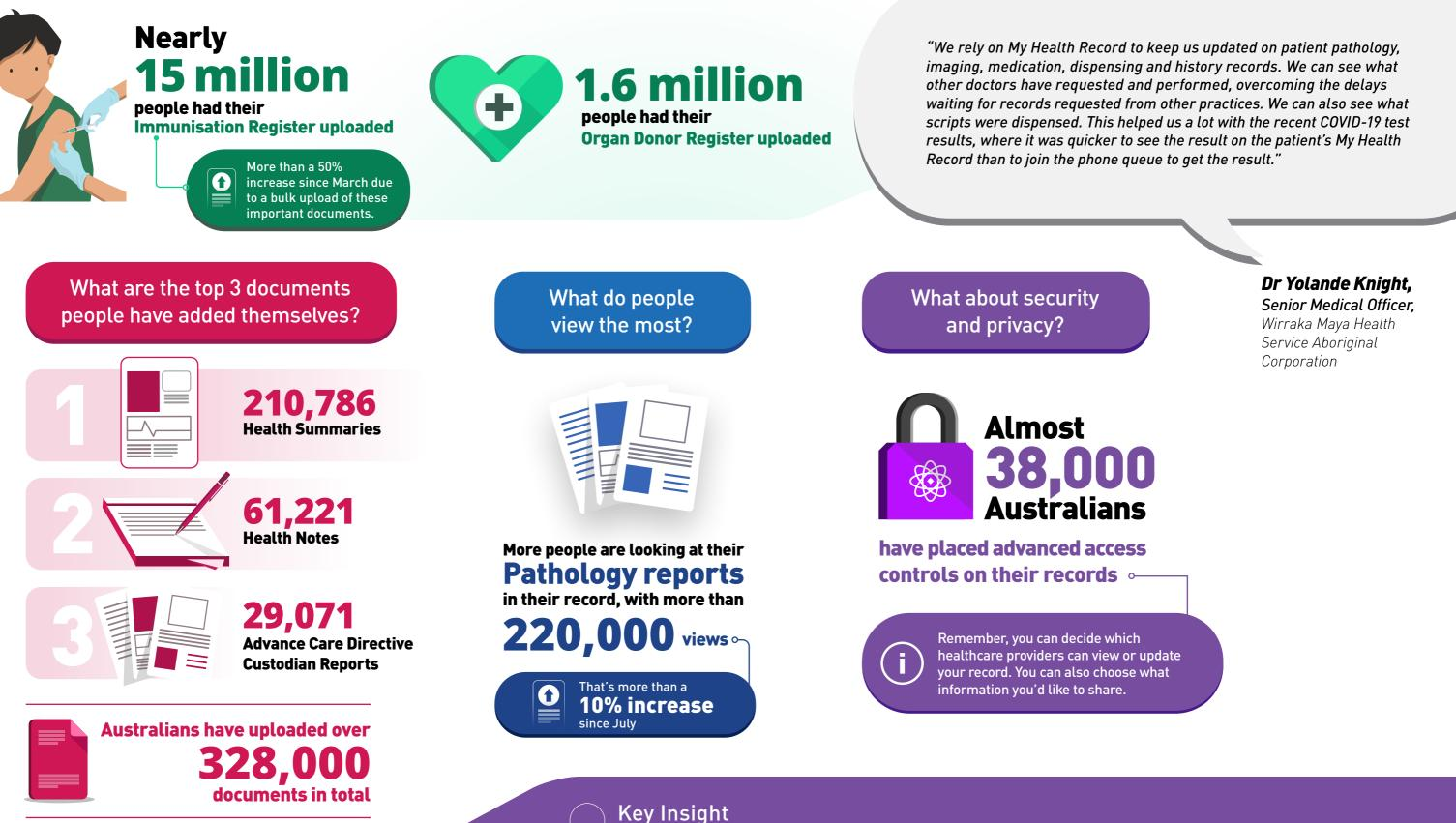
There has been an increase of more than 28% of all records with data in them since March. A recent survey showed that for 25% of healthcare providers using the system it prevented a medicine error.



Statistics and Insights AUGUST 2020



## How are people using it?



It's important to remember **not to put your health on hold**. Doctors, nurses and mental health professionals can now deliver Medicare-subsidised services, including mental health support, via telehealth to all Australians.



Statistics and Insights AUGUST 2020

### How are healthcare providers using it?



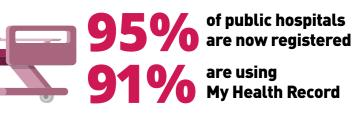




Retail pharmacies and Public Hospitals were again the biggest contributors of documents to the system in August. Public Hospital Medicine views and Pathology Report uploads surged more than 30% in August.



Statistics and Insights AUGUST 2020



How do healthcare providers view each others documents?

uploaded 385,000 documents viewed by others

viewed 349,000 documents uploaded by others

#### **General Practitioners**

uploaded 233,000 documents viewed by others

viewed 486,000 documents uploaded by others

